Economic crisis and child health in Greece

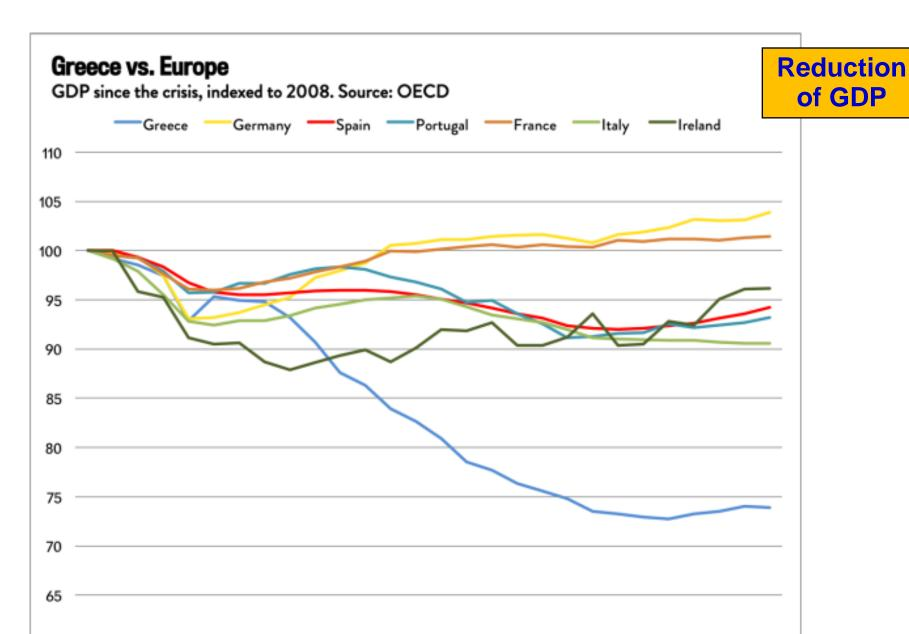
INRICH 8th Annual Workshop Socioeconomic crisis and policies to protect children Barcelona, 16-17 June 2016

Takis Panagiotopoulos
Dept of Child Health
National School of Public Health, Athens, Greece
takis.panagiotopoulos@gmail.com

Outline

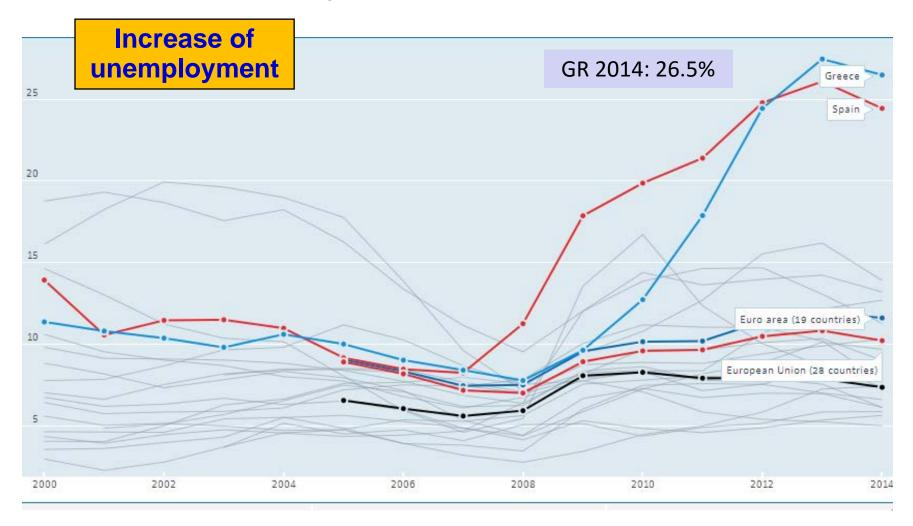
- The economi crisis in Greece: deep and prolonged
- The refugee crisis: disproportionate burden on Greece, a mother and child issue
- Impact on health: not a single pattern, areas of uncertainty
- Response to the crisis: austerity and horizontal cuts
- Conclusions

The economic crisis



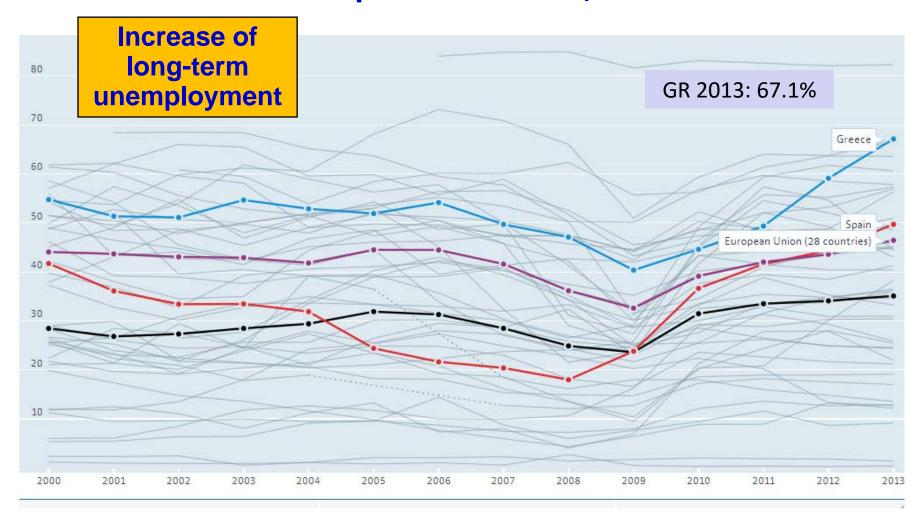
Source: Bloomberg

Total unemployment rate, % of labour force, selected European countries, 2000–2014



Source: https://data.oecd.org/unemp/unemployment-rate.htm. Accessed: October 2015

Total long-term unemployment rate, % of unemployed, selected European countries, 2000–2013

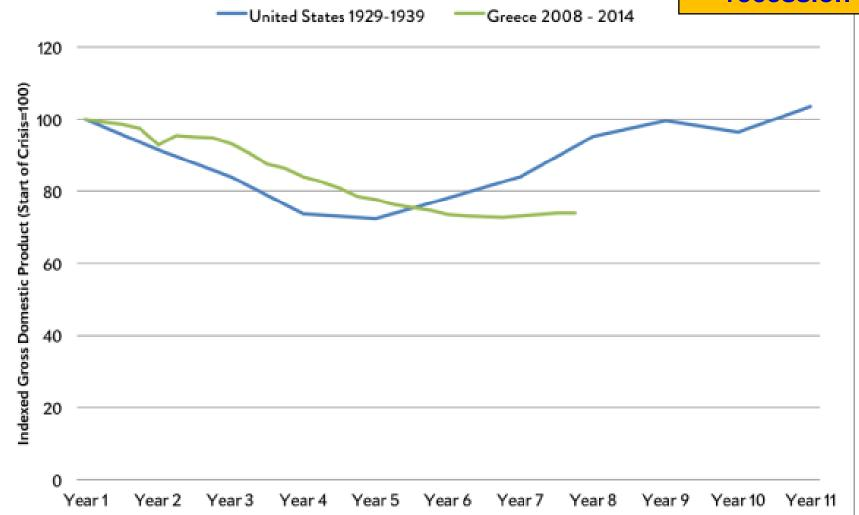


Source: https://data.oecd.org/unemp/unemployment-rate.htm. Accessed: October 2015

The Greek Depression vs. The Great Depression

GDP over time, indexed to the first year of the crisis. Source: OECD, Angus Maddison Project, University of Groningen

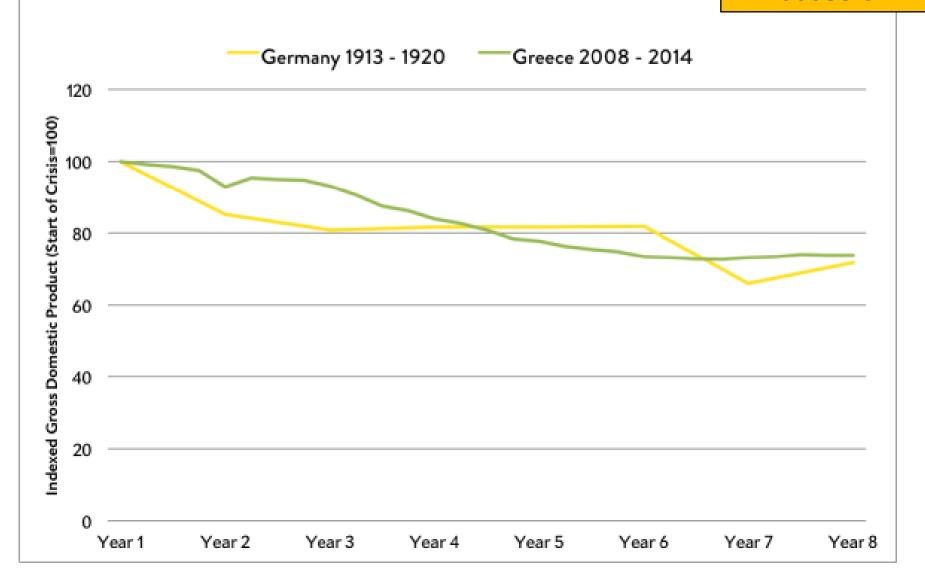
Long-lasting economic recession



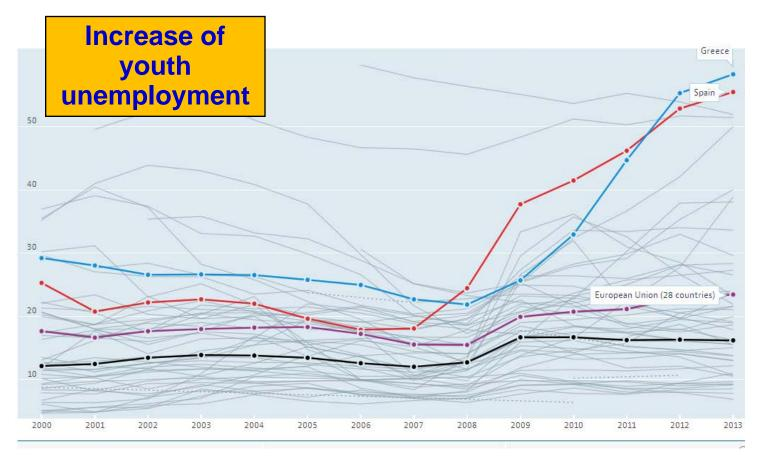
Modern Greece vs. Post-War Germany

GDP over time, indexed to the start of the crisis. Sources: OECD, Angus Maddison Project at the University of Groningen

Long-lasting economic recession



Youth unemployment rate Total, % of youth labour force, 2000 – 2013 Source: Labour Market Statistics: Labour force statistics by sex and age: indicators



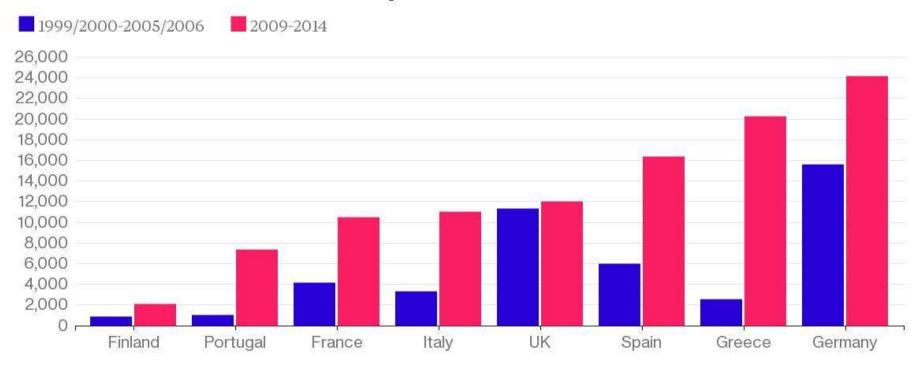
Definition of Youth unemployment rate

The youth unemployment rate is the number of unemployed 15-24 year-olds expressed as a percentage of the youth labour force. Unemployed people are those who report that they are without work, that they are available for work and that they have taken active steps to find work in the last four weeks




Crisis Drives Europeans to Leave Their Homes

Nowhere more than in Greece, which experienced a sevenfold increase in the rate of exodus



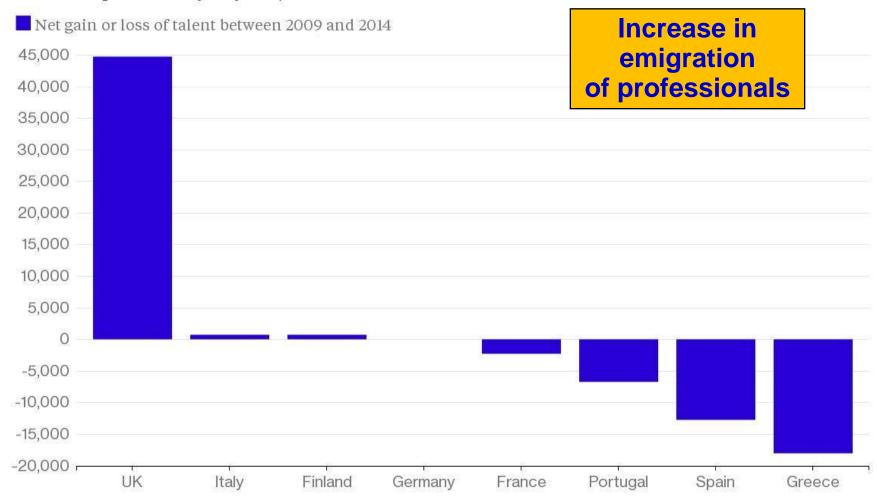
Source: Eurostat

^{*} The chart shows the number of professionals seeking to leave the country in two different time periods, before and after the crisis.



Brain Drain in the Crisis Years

Greeks depart on Odyssey for jobs

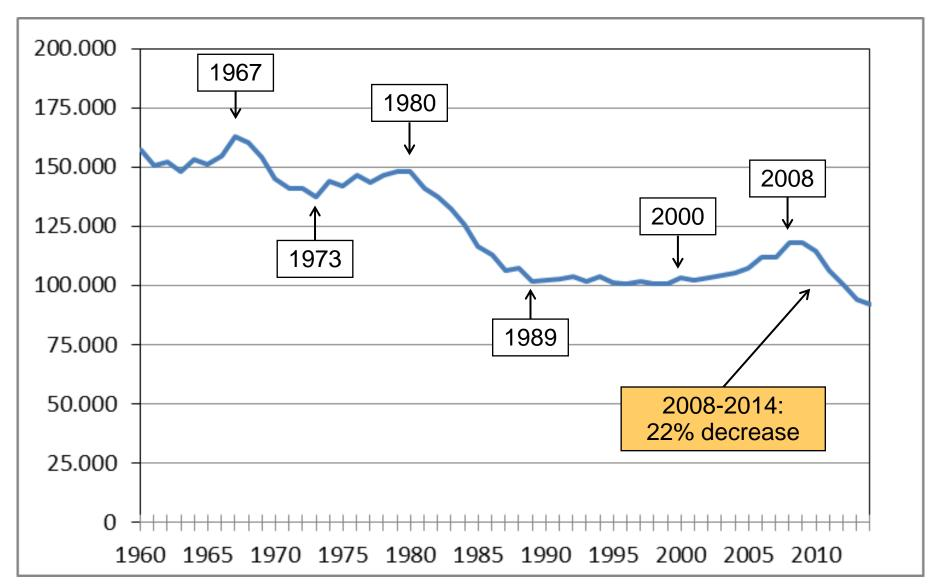


Source: Eurostat.

^{*} The chart calculates the difference between professionals seeking to leave the country and professionals seeking to come into the country. A negative number indicates more people seeking to leave than those seeking entrance.



Live births, Greece, 1960-2014



Source of data: ELSTAT

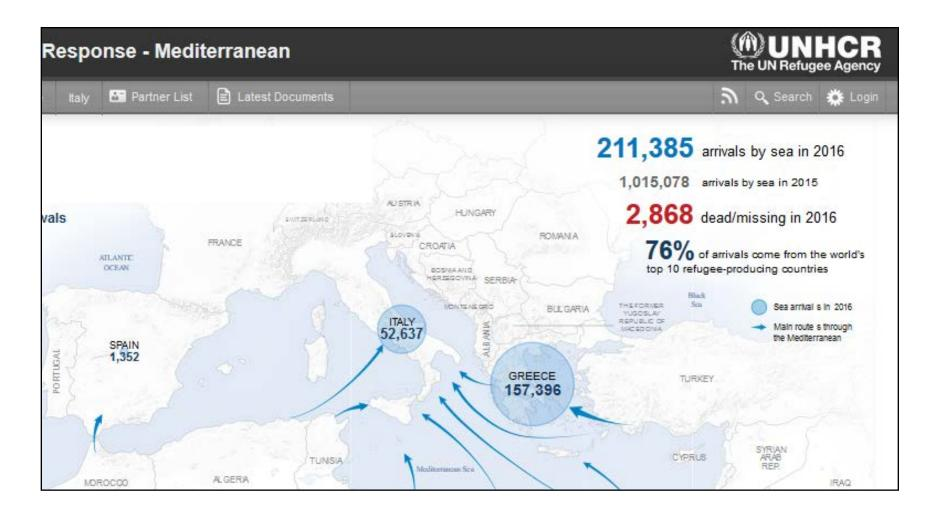
The refugee crisis



Greece data snapshot - 08 Jun 2016

UNHCR Data Portal - Greece





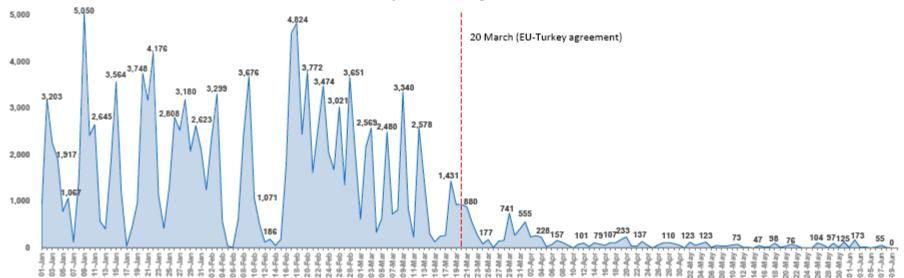


Total arrivals in Greece (Jan - 31 Dec 2015): 851,319

Total arrivals in Greece (Jan - 08 Jun 2016): 157,119

Estimated daily arrivals and weekly average

Daily arrivals are estimates based on the most reliable information available provided by the authorities. Daily estimates cannot be considered final and might change based on consolidated figures provided by authorities on a regular basis.

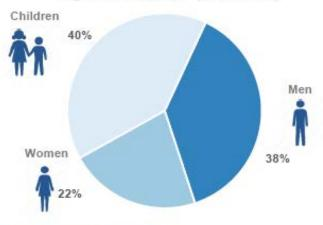


Greece data snapshot - 08 Jun 2016

UNHCR Data Portal - Greece

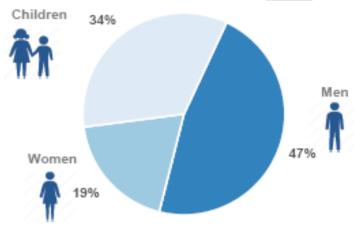


Age and Gender (1-29 Feb.)



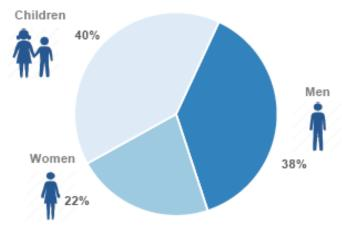
Source: Hellenic Police 1-29 February

Age and Gender (1-30 April)

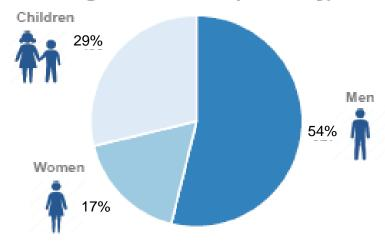


Source: Hellenic Police (partial data)

Age and Gender (1-29 Feb.)



Age and Gender (1-31 May)







Mediterranean death toll soars in first 5 months of 2016

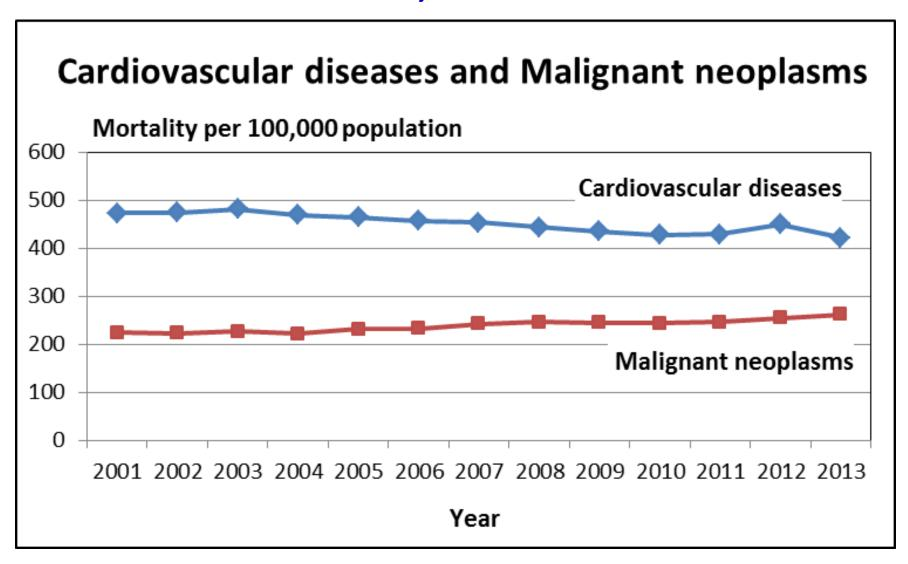
UNHCR says series of shipwrecks and capsizings last week now appears to have claimed at least 880 lives.

By: Adrian Edwards in Geneva and Medea Savary in Italy | 31 May 2016 | Français | عربي

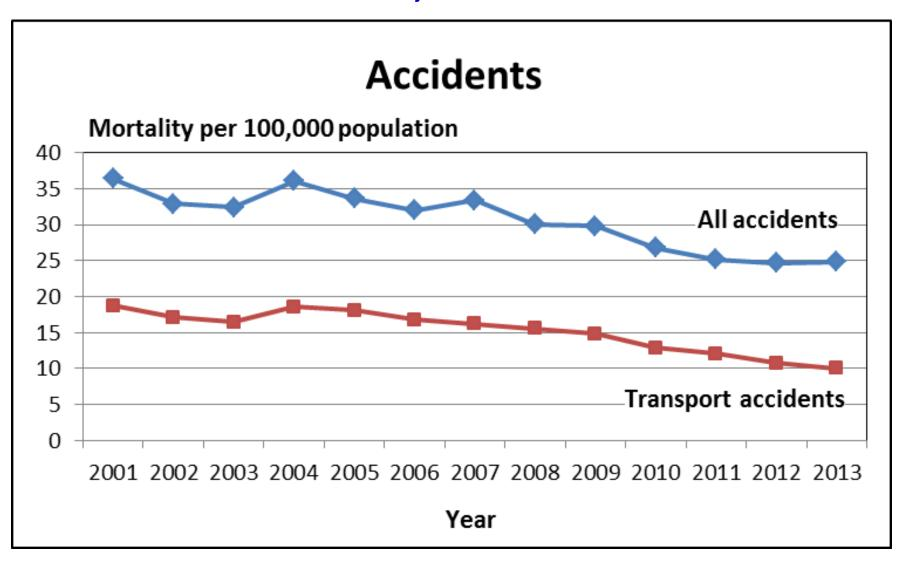


Impact of economic crisis on health

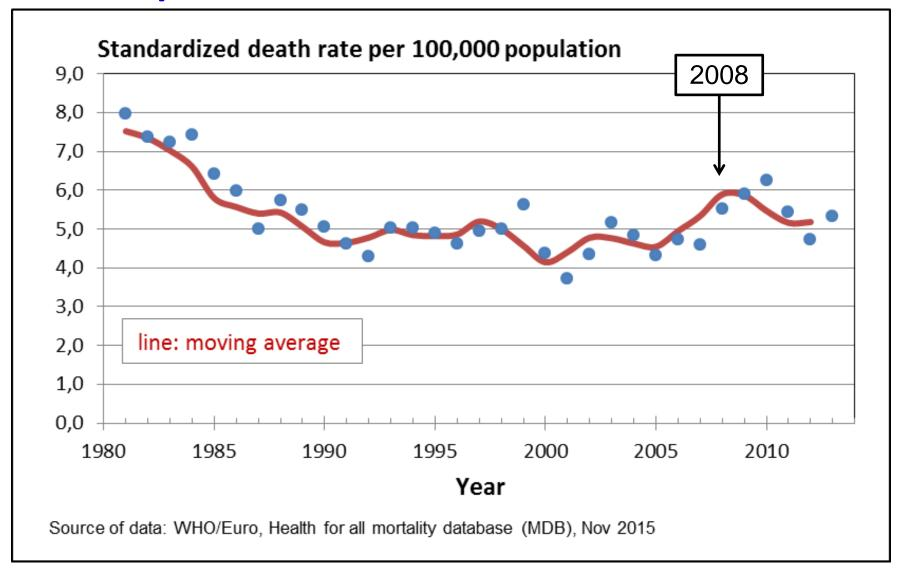
Disease-specific mortality, both genders, Greece, 2001–2013

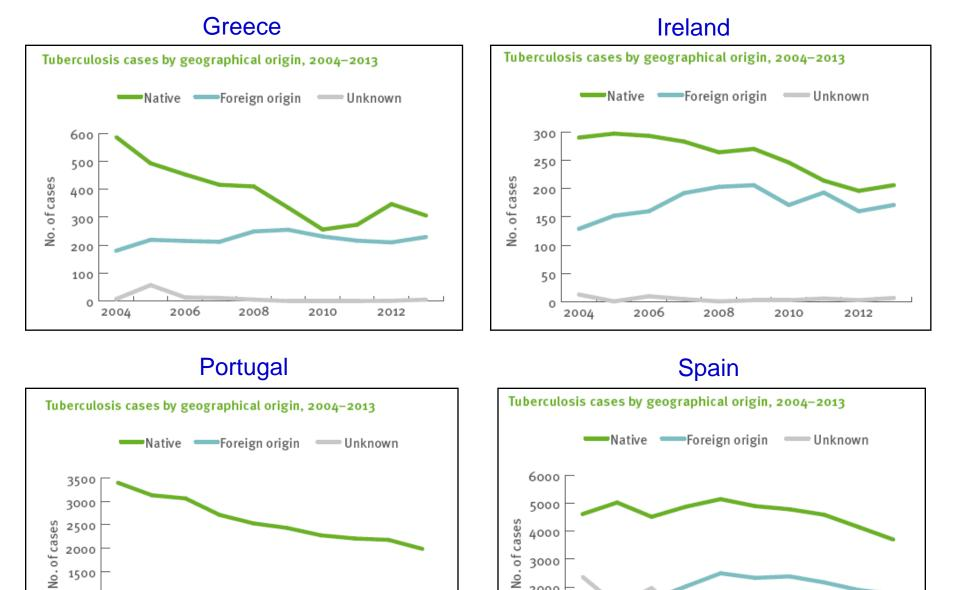


Disease-specific mortality, both genders, Greece, 2001–2013



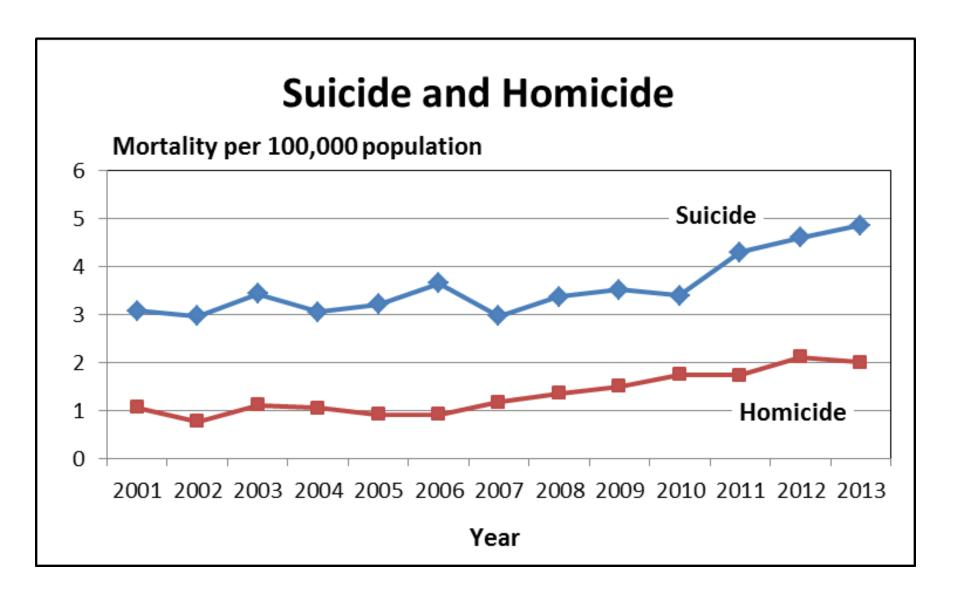
Standardized death rate, infectious and parasitic diseases, Greece, 1980–2013



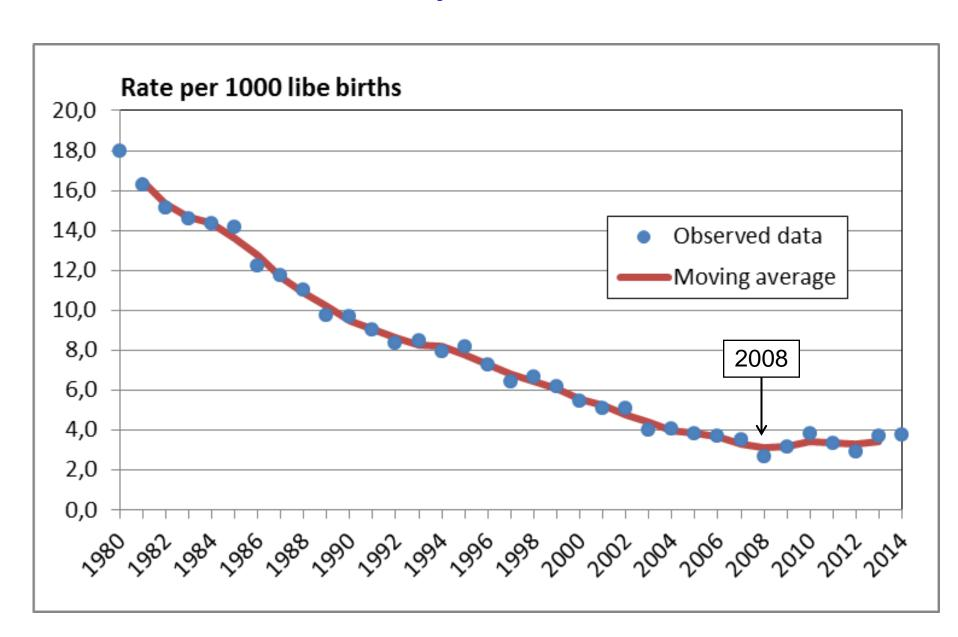


Source: ECDC, WHO/Euro, Tuberculosis surveillance and monitoring in Europe, 2015

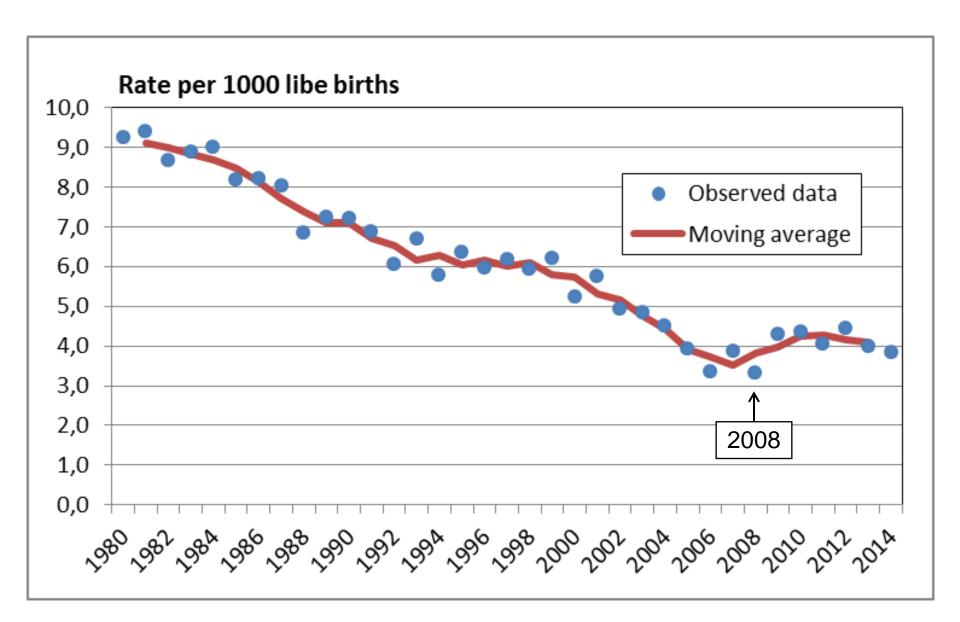
Disease-specific mortality, both genders, Greece, 2001–2013



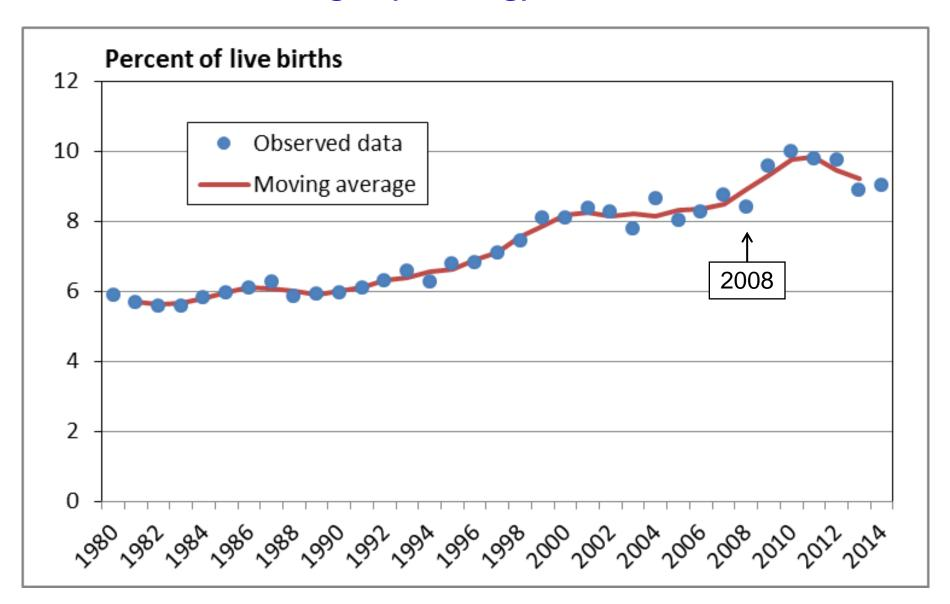
Infant mortality, Greece, 1980-2014



Stillbirth rate, Greece, 1980-2014



Low birth weight (<2500 g), Greece, 1980-2014



Reported impact of economic crisis, Health Behaviour in School-Aged Children (HBSC) survey, Greece, 2014 (ages 11, 13, 15 yrs)

	Total	Boys	Girls	P-value
	N=4113	N=2048	N=2065	
At least one parent lost job	21.3%	21.9%	20.8%	ns
Stopped going on trips/holidays	27.9%	25.3%	30.5%	<0.001
Unable to buy food	5.4%	4.6%	6.2%	<0.05
Family tension	27.3%	23.2%	31.2%	<0.001

Source: Kokkevi A et al, UNICEF, 2014

Health Behaviour in School-Aged Children (HBSC) survey, Greece, 2010 and 2014 (ages 11, 13, 15 yrs)

	2010	2014
	N=4899	N=4113
At least one parent unemployed	6.0%	13.0%
Smoking (last 30 days)	11.4%	8.2%
Cannabis use (last 30 days)	4.0%	4.9%
Physical activity twice a week or more	69.5%	74.0%
Good relationships in family (scale 0-10): 8-10	81.0%	81.7%

Source: Kokkevi A et al, UNICEF, 2014

Undernutrition?

- Anecdotal accounts
- HBSC, 2014

Unable to buy food				
Total			5.4	
	Age:	11 yrs	3.6	
		13 yrs	5.3	
		15 yrs	7.5	P<0.001
	Gender:	Boys	4.6	
		Girls	6.2	P<0.05

Children 6-59 months, refugee camps

Evidence of very low malrnutrition rate among children in refugee camps in Greece

Mid-Upper Arm Circumference (MUAC) screening in informal refugee camps at the Northern Greece border (Idomeni, EKO, BP/Hara), by MSF, 11-14 May 2016



Nutrition status of children 6 months to 59 months

MUAC (cm) Nutritional status		N=(%)
>13.4		1134 (98.0)
12.5 to 13.4	At risk of Malnutrition	21 (1.8)
11.5 to 12.4	Moderate Malnutrition	2 (0.2)
< 11.5	Severe Malnutrition	0 (0)
Oedema	Severe Malnutrition	0 (0)

Source: Save the children, 2016

Response to the crisis

Response to the crisis

- Horizontal cuts
- Troika: pressure for immediate results in expenditure cuts in health sector (MoU provisions)
- No (or very limited) structural reforms
- No policies or service development to counterbalance the impact of the crisis (e.g. long-standing weaknesses of the Greek health system: primary health care, public health, children in need) → on the contrary, these were the first victims

National study on vaccination coverage of Roma children aged 2-6 yrs, 2012-13

acroo		Estimate of vaccination coverage		
	Dose	Low (N=211)	High (N=188)	
No vaccination at all		9%	18%	
BCG at birth		0	0	
DiphthTetanus-Pertussis	1	79%	89%	
	3	53%	59%	
Polio	1	80%	88%	
	3	52%	58%	
Measles-Mumps-Rubella	1	43%	48%	
	2	7%	8%	

Sample: 30 Roma settlements across the country, stratified by geographical region and type of housing.

Source: Panagiotopoulos T et al, 2014

Medico-social centres

- Established in 2006 → eventually ~ 30 centres
- Close to Roma settlements
- Medical and social services
- Roma community involvement
- Aim to promote integration
- Since 2009: serious underfunding, closure of the large majority

Conclusions - 1

- The economi crisis in Greece: deep and prolonged
- Mass emigration of young people, decrease of birth rate: long-term implications
- The refugee crisis: disproportionate burden on Greece, a mother and child issue
- Impact on health: not a single pattern, areas of uncertainty
- Response to the crisis: austerity and horizontal cuts

Conclusions - 2

- Issues to address
 - Priority to structural reforms of the health system (e.g. primary health care, public health, children in need)
 - No horizontal cuts → judgement, planning according to needs
 - Public debate: shift from an exclusively "financial discourse" to include values of equity and welfare as criteria for health policies

Thank you